

TABLE OF CONTENTS

CONFIDENTIALITY & DISCLAIMER

All materials and information received or derived from Samimi Investment Real Estate, LLC its directors, officers, agents, advisors, affiliates and/or any third party sources are provided without representation or warranty as to completeness, veracity, or accuracy, condition of the property, compliance or lack of compliance with applicable governmental requirements, developability or suitability, financial performance of the property, projected financial performance of the property for any party's intended use or any and all other matters.

Neither Samimi Investment Real Estate, LLC its directors, officers, agents, advisors, or affiliates makes any representation or warranty, express or implied, as to accuracy or completeness of the any materials or information provided, derived, or received. Materials and information from any source, whether written or verbal, that may be furnished for review are not a substitute for a party's active conduct of its own due diligence to determine these and other matters of significance to such party. Samimi Investment Real Estate, LLC will not investigate or verify any such matters or conduct due diligence for a party unless otherwise agreed in writing.

EACH PARTY SHALL CONDUCT ITS OWN INDEPENDENT INVESTIGATION AND DUE DILIGENCE.

Any party contemplating or under contract or in escrow for a transaction is urged to verify all information and to conduct their own inspections and investigations including through appropriate third party independent professionals selected by such party. All financial data should be verified by the party including by obtaining and reading applicable documents and reports and consulting appropriate independent professionals. Samimi Investment Real Estate, LLC makes no warranties and/or representations regarding the veracity, completeness, or relevance of any financial data or assumptions. Samimi Investment Real Estate, LLC does not serve as a financial advisor to any party regarding any proposed transaction. All data and assumptions regarding financial performance, including that used for financial modeling purposes, may differ from actual data or performance. Any estimates of market rents and/or projected rents that may be provided to a party do not necessarily mean that rents can be established at or increased to that level. Parties must evaluate any applicable contractual and governmental limitations as well as market conditions, vacancy factors and other issues in order to determine rents from or for the property.

Legal questions should be discussed by the party with an attorney. Tax questions should be discussed by the party with a certified public accountant or tax attorney. Title questions should be discussed by the party with a title officer or attorney. Questions regarding the condition of the property and whether the property complies with applicable governmental requirements should be discussed by the party with appropriate engineers, architects, contractors, other consultants and governmental agencies. All properties and services are marketed by Samimi Investment Real Estate, LLC in compliance with all applicable fair housing and equal opportunity laws.

TABLE OF CONTENTS

PROPERTY INFORMATION	3
PROPERTY PHOTOS	6
FINANCIAL ANALYSIS	8
SALES COMPARABLES	11
LOCATION INFORMATION	14





PROPERTY INFORMATION

THE **OFFERING**





Great Cash-Flow Deal! Located just outside of booming Downtown Long Beach, 1409 Magnolia Ave is a well-maintained 6 unit building with a high yielding unit mix of (3) 3Bed/lBath, (2) 2Bed/lBath, and (1) 1Bed/1Bath units. The property currently grosses \$13,756/month and operates at a 7.30% CAP and 10.00 GRM. 1409 Magnolia Ave is the ideal investment for investor looking for day 1 cash-flow with significant upside in rental income.

The subject property is located just outside the \$6 Billion of development flooding into Downtown LB, including the Long Beach Civic Center, Long Beach Aquarium, OceanAire Project, CSULB Project, CSULB Downtown Village, Broadway Block, the Pacific and Queen Mary Island.

PROPERTY INFORMATION PROPERTY DETAILS

Address	1409 Magnolia Ave Long Beach, CA 90813
Total Units	6
Total Building Sqft.	3,992 SF
Total Lot Size	4,592 SF
Year Built	1925
Zoning	LBIL
APN	7271-009-010





INVESTMENT HIGHLIGHTS

- Day 1 cash-flow Will operate at a 10.00 GRM and 7.30% **CAP Rate**
- High yielding unit mix of (3) 3Bed/1Bath, (2) 2Bed/1Bath, (1) 1Bed/1Bath
- Located in the booming city of Long Beach
- Tons of parking available for all tenants



PROPERTY PHOTOS



PROPERTY PHOTOS PROPERTY PHOTOS











FINANCIAL ANALYSIS

RENT ROLL



UNIT NUMBER	UNIT BED	UNIT BATH	LEASE END	CURRENT RENT	MARKET RENT
A	2	1	Vacant	\$2,300	\$2,300
В	3	1	Vacant	\$2,899	\$2,899
С	3	1		\$2,250	\$2,899
)	3	1		\$2,272	\$2,899
	2	1		\$2,300	\$2,300
=	1	1		\$1,495	\$1,650
TOTALS/AVERAGES				\$13,516	\$14,947

FINANCIAL ANALYSIS SET UP SHEET



Property Address 1409 N	Magnolia Ave		Annualized Operating Data	Current Rents					
<u>List Price:</u>		\$1,650,000	Scheduled Gross Income:	\$165,072			\$182,964		
Down Payment:	25.0%	\$412,500	Vacancy Rate Reserve:	\$4,952	3%	*1	\$9,148	5%	*1
Number of units:		6	Gross Operating Income:	\$160,120			\$173,816		
Cost per Unit:		\$275,000	Expenses:	\$39,568	24%	*1	\$39,568	22%	*1
Current GRM:		10.00	Net Operating Income:	\$120,552			\$134,248		
Market GRM:		9.02	Loan Payments:	\$89,033			\$89,033		
Current CAP:		7.31%	Pre Tax Cash Flows:	\$31,519	7.64%	*2	\$45,215	10.96%	*2
Market CAP:		8.14%	Principal Reduction:	\$15,197			\$15,197		
Year Built / Age:		1925	Total Return Before Taxes:	\$46,716	11.32%	*2	\$60,412	14.65%	*2
Approx. Lot Size:		4,592							
Approx. Gross RSF:		3,992	*1 As a percent of Scheduled Gross Incom	ne					
Cost per Net RSF:		\$413.33	*2 As a percent of Down Payment						ı

Proposed Finance	cing			Sched	uled Incon	ne					
First Loan Amount:	\$1,237,500	Amort:	30				Current	Income	Market Income		
Terms:	6.00%	Fixed:	5	# of	Bdrms/	Notes	Monthly	Total Monthly	Monthly	Total	
Payment:	\$7,419	DCR:	1.35	Units	Baths		Rent/Average	Income	Rent/Unit	Income	
				1	2+1	Vacant	\$2,300	\$2,300	\$2,300	\$2,300	
Annualized Expe	enses			1	3+1	Vacant	\$2,899	\$2,899	\$2,899	\$2,899	
*Estimated	,	1		1	3+1		\$2,250	\$2,250	\$2,899	\$2,899	
New Taxes (New Estim	nated):		\$20,625	1	3+1		\$2,272	\$2,272	\$2,899	\$2,899	
Maintenance (\$600/u	nit/year):		\$3,600	1	2+1		\$2,300	\$2,300	\$2,300	\$2,300	
Insurance (\$1/SF):			\$3,992	1	1+1		\$1,495	\$1,495	\$1,650	\$1,650	
Management (5%):			\$8,133								
Utilities (Actuals):			\$1,413								
Gas (Actuals):			\$1,430								
Pest Control (Actuals)):		\$375								
				Total Sch	neduled Rent:			\$13,516		\$14,947	
				Other Inc	come:			\$10		\$10	
				RUBS:				\$140		\$140	
Total Expenses:			\$39,568	Garages	:			\$90		\$150	
Expenses as %/SGI			23.97%	Monthly	Scheduled Gro	ss Income:		\$13,756		\$15,247	
Per Net Sq. Ft:						Gross Income:		\$165,072		\$182,964	
Per Unit			\$6,595	Utilities P	aid by Tenant:			Gas & Electric			



409 Magnolia Ave

SALES COMPARABLES SALE COMPS



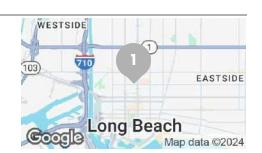


219 E 10TH ST

Long Beach, CA 90813

Price: \$1,350,000 Bldg Size: 4.836 SF N/A No. Units: Cap Rate:

Price/Unit: \$270,000 Year Built: 1909





430 E ESTHER ST

Long Beach, CA 90813

Price: Bldg Size: 3,200 SF \$1,200,000 No. Units: 5 Cap Rate: N/A Year Built:

Price/Unit: 1912 \$240,000

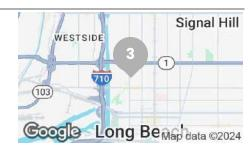




1465 HENDERSON AVE

Long Beach, CA 90813

Price: \$1,299,000 Bldg Size: 3,640 SF Cap Rate: N/A No. Units: 6 Price/Unit: \$216,500 1954 Year Built:

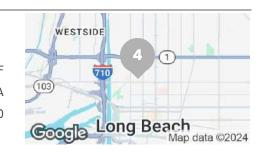




310 W 14TH ST

Long Beach, CA 90813

Bldg Size: 4,584 SF Price: \$1,192,500 N/A No. Units: 6 Cap Rate: Price/Unit: Year Built: 1912 \$198,750



YON SIATI

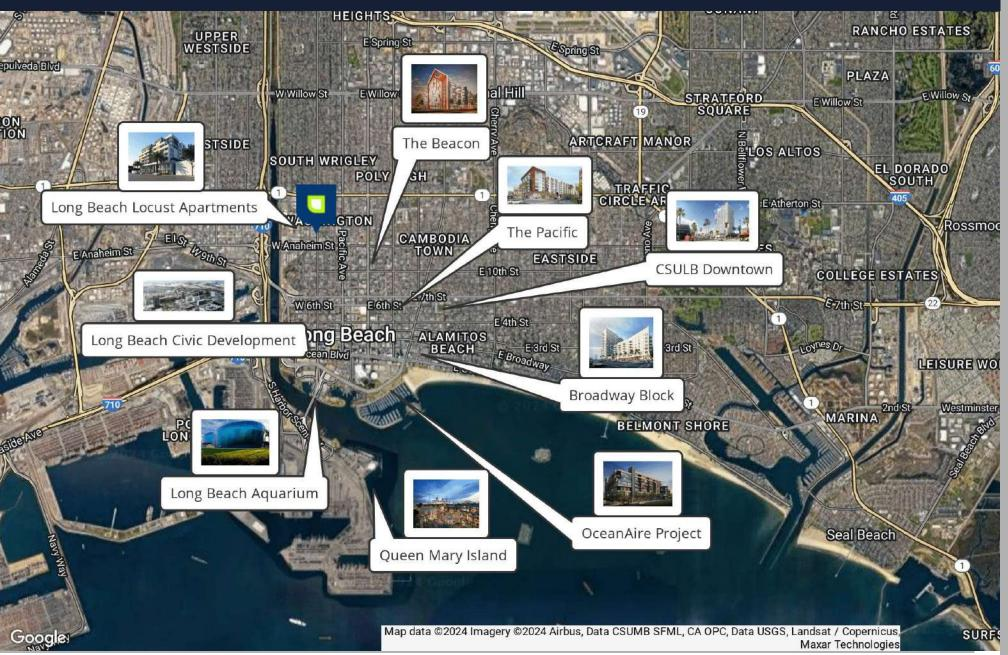
SALES COMPS ANALYSIS



Closed	1409 Magnolia Ave, Long Beach 90813									
<u>Address</u>	<u>Price</u>	<u>Units</u>	Yr. Built	RSF	<u>GRM</u>	CAP	Price/Sq.Ft	Price/Unit	COE	<u>Unit Mix</u>
219 E 10th St	\$1,350,000	5	1909	4,836	N/A	N/A	\$279.16	\$270,000	2/16/2023	(1) 3+1, (1) 2+1, (1) 1+1, (2) Studio
430 E Esther St	\$1,200,000	5	1912	3,200	N/A	N/A	\$375.00	\$240,000	6/26/2023	(4) 1+1, (1) 3+1
1465 Henderson Ave	\$1,299,000	6	1954	3,640	10.86	5.90%	\$356.87	\$216,500	1/30/2024	(1) 2+1, (5) 1+1
310 W 14th St	\$1,192,500	6	1912	4,584	13.27	4.22%	\$260.14	\$198,750	12/28/2023	(4) 2+1, (2) 1+1
Averages			•		12.06	5.06%	\$330.67	\$218,417		
1409 Magnolia Ave	\$1,650,000	6	1925	3,992	10.00	7.30%	\$413.33	\$275,000		

LOCATION INFORMATION

SAMIMI



LONG BEACH CITY OVERVIEW



LONG BEACH

Long Beach has emerged as a popular coastal community in Southern California. Located south of the city of Los Angeles, it has a population of about 471,000. Located near the 405 and 710 freeways, and with access to the Metro Blue Line train, Long Beach provides easy commutes to major employment hubs in Los Angeles and Orange County. Long Beach is also home to major businesses such as Verizon, Molina Healthcare and the Port of Los Angeles.



Dozens of projects are transforming the city's landscape, with more than \$2.5M billion in capital poring into Long Beach. These include the Douglas Park Redevelopment, a 261 acre mixed-use project on the site of the former Boeing campus. It will bring over 5000 jobs to Long Beach and will be home to nearly 30 businesses such as Mercedes-Bez US West headquarters and Virgin Galactic.

Long Beach is a burgeoning Downtown environment, featuring a waterfront harbor, a historic architectural district and a cultural arts scene. The Pine Avenue district provides many restaurants, shopping and nigh life options. Downtown Long Beach boasts many tourist attractions such as the Aquarium of the Pacific, the Toyota Grand Prix, and the Long Beach Convention Center. The Queen Mary is a major waterfront attraction, and the \$250 million Queen Mary Island retail and entertainment complex is planned for the surrounding area. The Long Beach Civic Center is undergoing a complete overhaul including development of a new Civic Center with a new City Hall, library headquarters for the port of Long Beach and multi-family housing.



LONG BEACH AQUARIUM

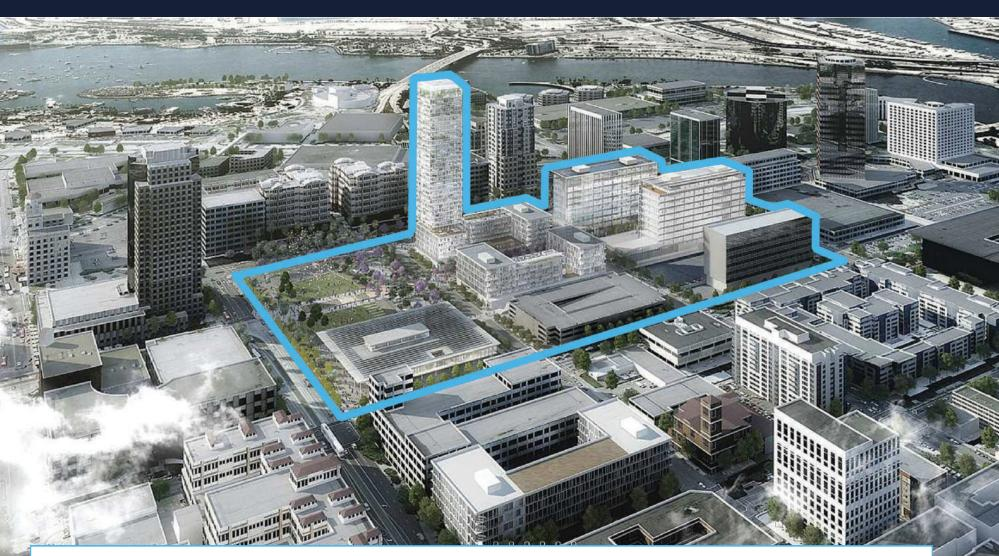




The Aquarium of the Pacific in Long Beach announced a big, undulating expansion, revealing plans for a new wing they're calling Pacific Visions. The 29,000-square-foot addition will include a number of flashy components, including: A two-story, 300-seat immersive theater with a 32-foot-tall, curving screen and "floor projection disc," a new Changing Exhibit Gallery with live animals, multimedia displays, and "dynamic projected wall murals," an art gallery for cultural events and exhibitions, along with an orientation gallery with a 26-foot-wide "media wall."

LOCATION INFORMATION LONG BEACH CIVIC CENTER






The New Long Beach Civic Center Project involves the financing, design, construction, operation and maintenance of a new City Hall and Main Library and revitalization of Lincoln Park into a destination park. The Project will provide opportunities for private development and will further include a permanent headquarters building for the Port of Long Beach. The \$520 million civic center will replace the old city hall and include efficient new offices for the Port of Long Beach, a new city library, retail marketplace and public park.

WONSTAHL BEAL ESTATE

QUEEN MARY ISLAND





Renderings of the proposed \$250 million redevelopment give us a glimpse of what to expect for the 65 acres of waterfront that will be transformed into a destination called **Queen Mary Island**. Queen Mary Island aims to have something for everyone. It will include restaurants, live music, 700,000 square feet of retail space, and a new 200-room hotel. A 150,000-square-foot structure will house an attraction called Urban Adventure, featuring 20 activities for the thrill-seeker, such as surfing, zip lining, a trampoline park, and an indoor ice-climbing wall.





The tower is the second phase of the Shoreline Gateway project at the intersection


of Ocean Boulevard and Alamitos Avenue.

This ambitious zz near the Pacific Avenue Blue Line station would replace a parking lot with a pair of residential structures with 325 units, according to a recent presentation from Mayor Robert Garcia.





The **OceanAire** project is rising on the site of an Ocean Avenue parking lot and promises to offer future residents some very nice views and convenient access to both public transit and the beach. According to the architects, the upscale apartments will be catered to young professionals and will feature amenities like a pool, sun deck, fitness room/yoga studio, and the increasingly obligatory dog spa.







This **Five Floors of Apartments** complex is one of two projects now being constructed by Ensemble Investments, with designs by architecture firm Studio T Square 2 in collaboration with Mark Tessier Landscape Architecture. It will include 95 apartments and 177 parking spaces.



Apartments and a Bridge - Under a .5 mile from the Ocean Boulevard project above, this similar project will include 112 units, 144 parking spaces, and space for a cafe or retail business. It's rising immediately next to a flashy new pedestrian bridge now under construction. Once complete, the bridge will connect the city's convention center to the nearby Performing Arts Center.



The Beacon - This affordable housing complex broke ground just last month and is expected to open in 2019. Once complete, the two-building development will include 160 units of supportive housing for veterans and seniors.



Amli Parc Broadway - will replace a government office building with 222 residential units and 8,500 square feet of retail space, including an art gallery and a "bike kitchen."



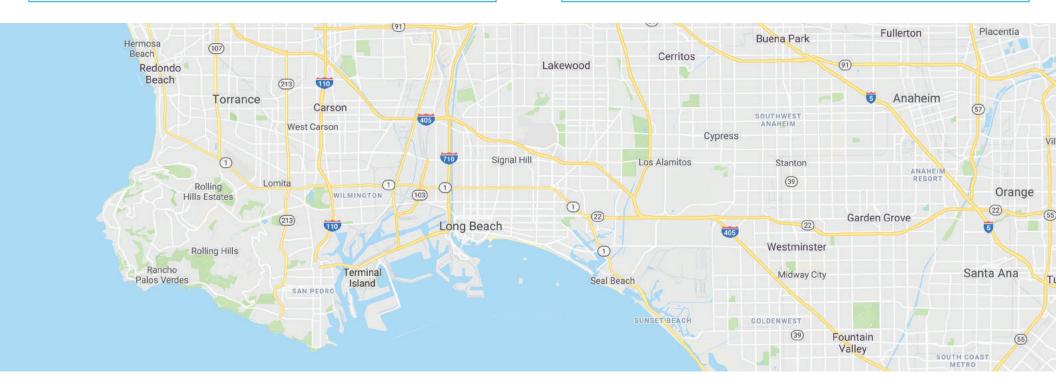
101 Alamitos Avenue - Developer SARES REGIS Group, which is building The Pacific, is also behind this seven-story residential development with 136 condos and a bit of retail/restaurant space.



Ocean View Tower is located right next to the large Camden Harbor View apartment complex, this adaptive reuse project will transform an existing office building into a residential development with 94 apartments and 4,597 square feet of retail space.



320 Alamitos Avenue - This proposed project would include 77 apartments spread across seven stories at the eastern edge of the downtown area.



EXCLUSIVELY MARKETED BY

SAMINI LYONSTAHLINVESTMENT REAL ESTATE

CAMERON SAMIMI

310.259.7556 cameron@lyonstahl.com BRE. 02035763